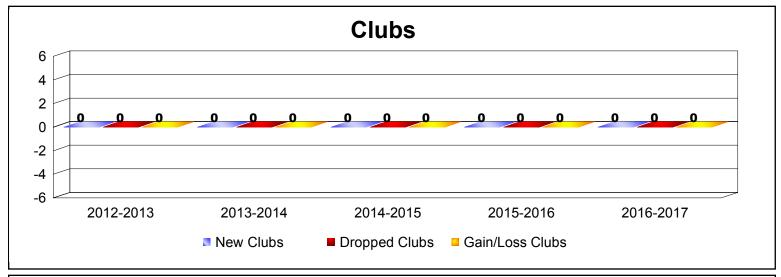
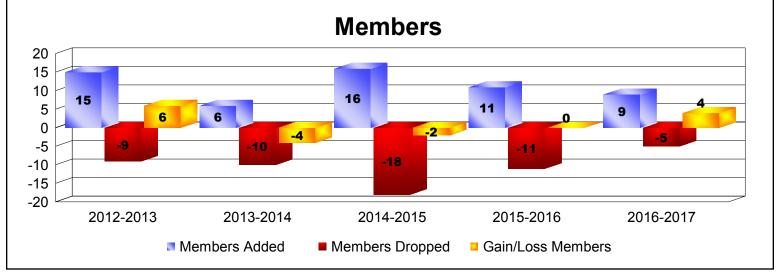
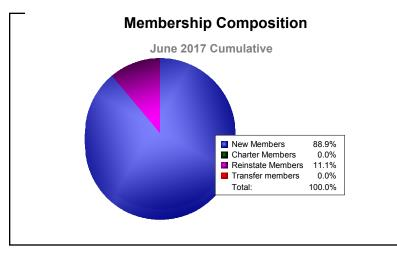
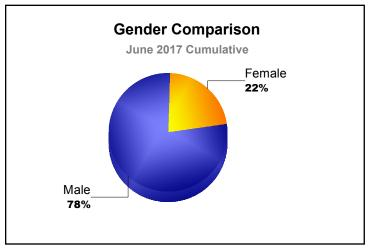
Year	New Clubs	Dropped Clubs	Gain/ Loss Clubs	New Members	Charter Members	Reinstate Members	Transfer Members	Total Member Added	Total Members Dropped	Gain/ Loss Members
2012-2013	0	0	0	14	0	1	0	15	-9	6
2013-2014	0	0	0	6	0	0	0	6	-10	-4
2014-2015	0	0	0	12	0	2	2	16	-18	-2
2015-2016	0	0	0	9	0	0	2	11	-11	0
2016-2017	0	0	0	8	0	1	0	9	-5	4
Average	0	0	0	10	0	1	1	11	-11	1







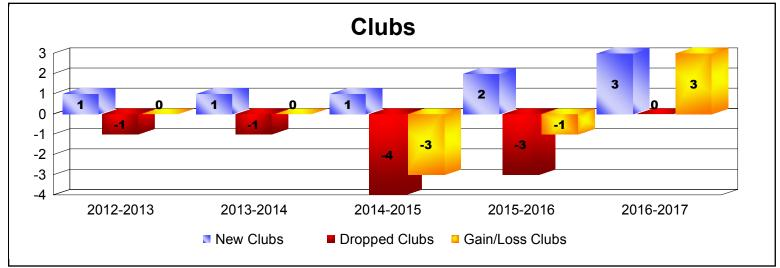


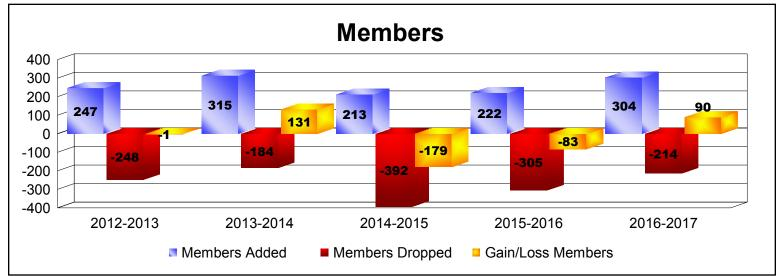
MBR0065 Page 1 of 2 7/21/2017 12:50:56PM

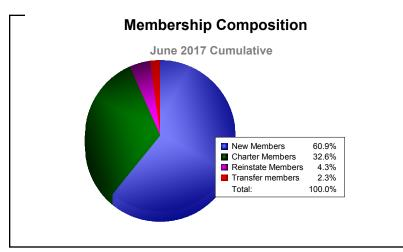
District 46 NEVADA

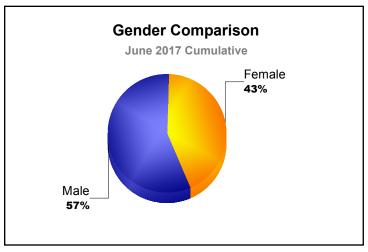
As of June 2017 Cumulative

Year	New Clubs	Dropped Clubs	Gain/ Loss Clubs	New Members	Charter Members	Reinstate Members	Transfer Members	Total Member Added	Total Members Dropped	Gain/ Loss Members
2012-2013	1	-1	0	157	44	27	19	247	-248	-1
2013-2014	1	-1	0	196	86	23	10	315	-184	131
2014-2015	1	-4	-3	161	26	8	18	213	-392	-179
2015-2016	2	-3	-1	132	47	24	19	222	-305	-83
2016-2017	3	0	3	185	99	13	7	304	-214	90
Average	2	-2	0	166	60	19	15	260	-269	-8









MBR0065 Page 2 of 2 7/21/2017 12:50:56PM